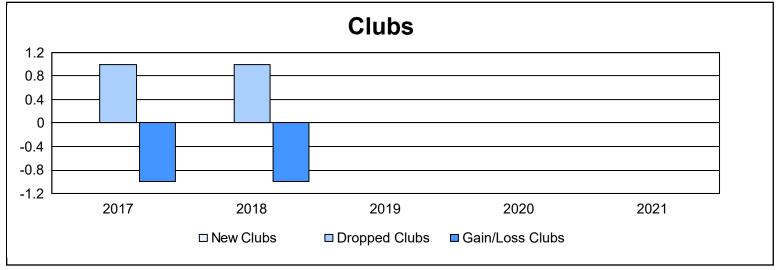
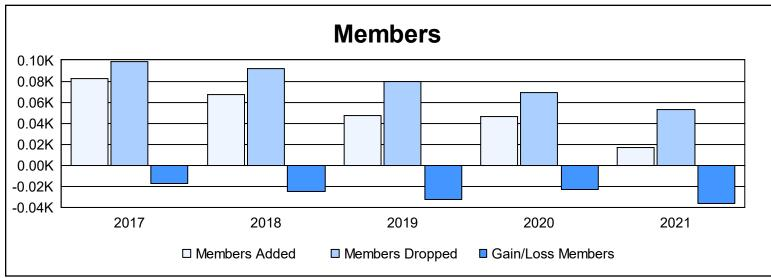
District 28 T

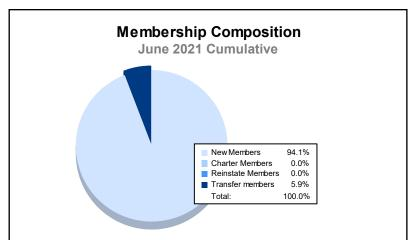
As of June 2021 Cumulative

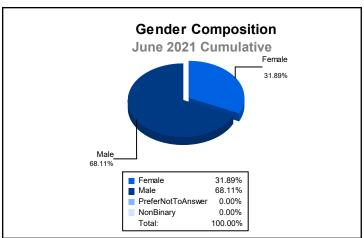
Year	New Clubs	Dropped Clubs	Gain/ Loss Clubs	New Members	Charter Members	Reinstate Members	Transfer Members	Total Member Added	Total Members Dropped	Gain/ Loss Members
2016-2017	0	1	-1	75	0	7	0	82	99	-17
2017-2018	0	1	-1	64	0	3	0	67	92	-25
2018-2019	0	0	0	41	0	5	1	47	80	-33
2019-2020	0	0	0	44	1	0	1	46	69	-23
2020-2021	0	0	0	16	0	0	1	17	53	-36
Average	0	0	0	48	0	3	1	52	79	-27





MBR0065 Page 1 of 2 5/10/2022 2:54:08AM





MBR0065 Page 2 of 2 5/10/2022 2:54:08AM